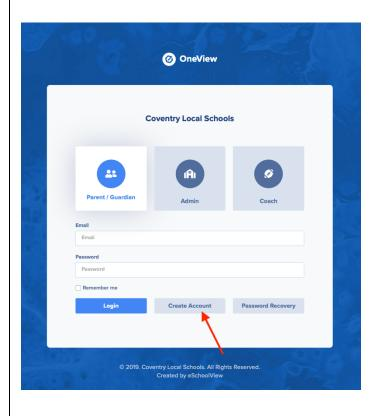


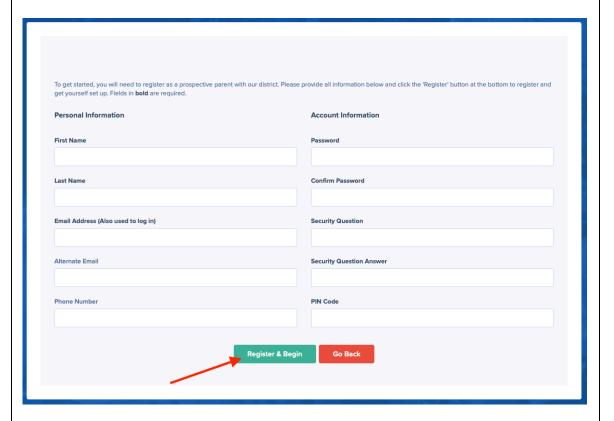


- > On your phone or computer visit: www.coventry.esvportal.com
- Select Create Account

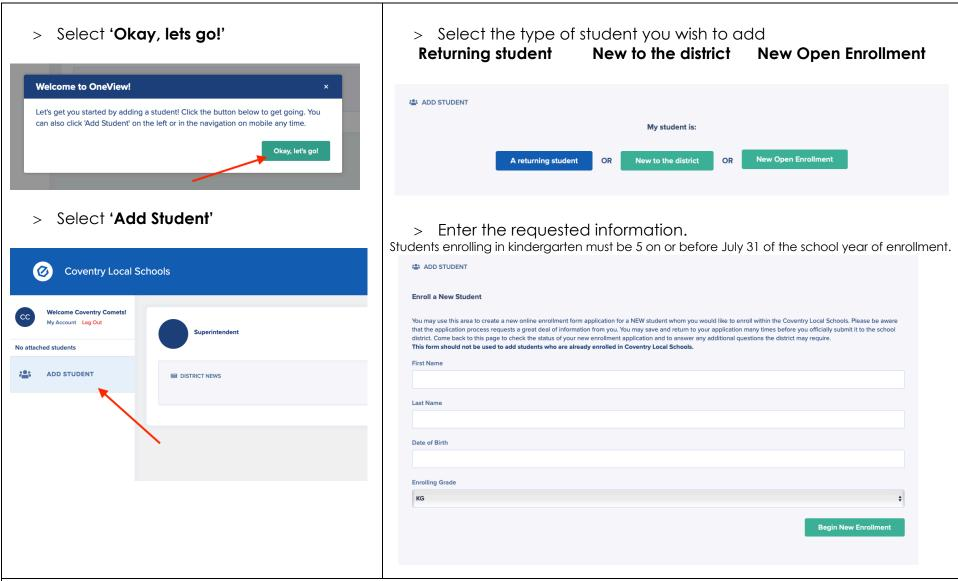


 Complete the required fields in bold: First Name, Last Name, Email Address, Password, Confirm Password, Security Question, Security Question Answer, and PIN Code.

**PIN Code:** A 3 to 6-digit number you create. This code is used for password recovery and identification confirmation.



> When complete, click **Register & Begin.** 



**ADDITIONAL INFORMATION:** The system will generate an email confirming your submission along with any items that may still need your attention. Be sure to look for further communication from a district representative for additional instructions if necessary.

Repeat these steps for any additional students.